South Dakota Medicaid Indian Health Services and Tribal Medicaid Expenditures Calendar Year 2024

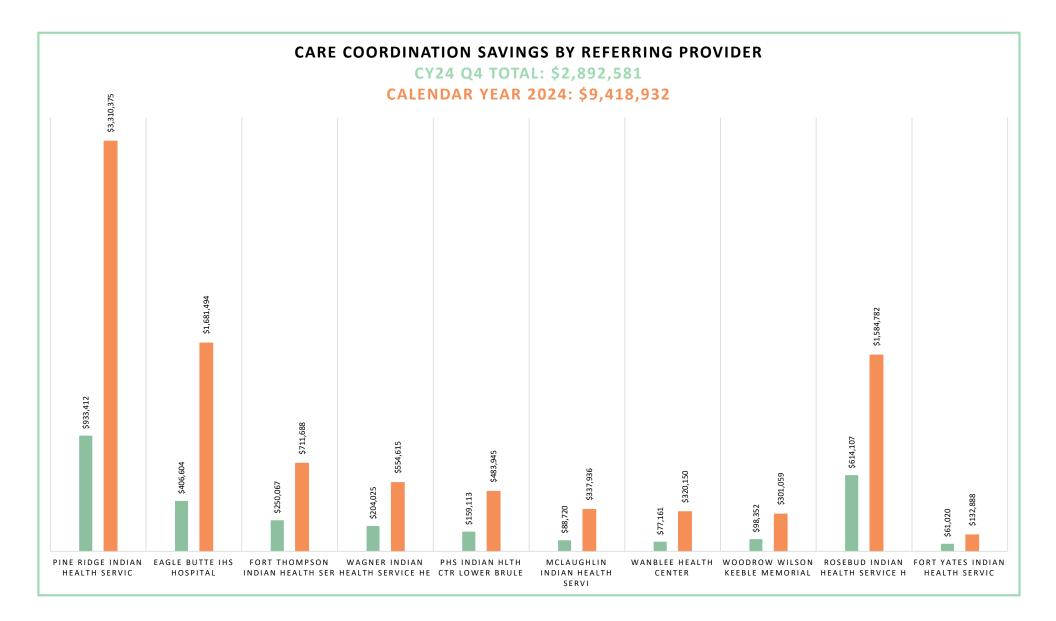
				Calendar Year	2024					
	Quarter One		Quarter Two		Quarter Three		Quarter Four		Total Paid	Total Paid (2023)
Provider & Service	Total Paid	Recipients	Total Paid	Recipients	Total Paid	Recipients	Total Paid	Recipients	(All Quarters)	
			C	HEYENNE RIVER SI	OUX TRIBE					
Professional	\$471,443	459	\$477,940	431	\$667,951	579	\$635,596	590	\$2,252,930	\$1,426,079
Dental	\$215,961	253	\$250,706	326	\$56,801	77	\$353,941	418	\$523,886	\$843,944
				EAGLE BUTTE	HIS					
Inpatient	\$532,100	22	\$697,672	35	\$837,930	27	\$406,861	18	\$2,474,563	\$847,932
Outpatient	\$906,568	886	\$839,012	808	\$1,092,161	1010	\$1,220,143	1063	\$4,057,884	\$2,398,073
Pharmacy	\$1,135,698	915	\$2,942,030	1516	\$2,289,686	1378	\$2,431,158	1348	\$8,798,572	\$4,399,266
Professional	\$1,047,532	1909	\$901,749	1921	\$1,106,730	2090	\$859,932	2088	\$3,915,943	\$2,356,010
Transportation	\$105,804	202	\$26,049	64	\$82,404	179	\$54,065	110	\$268,322	\$131,820
			FLA	ANDREAU SANTEE	SIOUX TRIBE					
Dental	\$127,509	131	\$112,693	117	\$60,061	75	\$121,013	131	\$421,276	\$252,280
Pharmacy	\$707,399	269	\$688,537	248	\$803,244	273	\$829,614	286	\$3,028,794	\$1,296,976
Professional	\$397,642	356	\$448,824	360	\$446,017	386	\$547,572	425	\$1,840,055	\$1,058,332
Nursing Facility	\$1,350,460	10	\$1,777,775	12	\$2,856,250	19	\$3,105,252	24	\$9,089,736	
				FORT THOMPSO	ON IHS					
Dental	\$1,956	2	\$86,378	125	\$39,545	55	\$15,213	21	\$143,092	\$468,707
Pharmacy	\$730,471	591	\$1,508,406	853	\$1,128,176	714	\$1,097,707	703	\$4,464,760	\$2,322,636
Professional	\$868,569	1171	\$845,817	1156	\$1,256,429	1293	\$836,143	1,155	\$3,806,958	\$2,573,032
Transportation	\$12,919	42	\$16,054	56	\$21,565	63	\$2,368	13	\$52,906	\$41,721
				FORT YATES	IHS					
Pharmacy	\$60,660	68	\$147,395	132	\$130,858	128	\$126,544	118	\$465,457	\$227,654
Outpatient			\$156	2	\$4,819	23	\$1,630	6	\$6,605	\$0
Professional	\$318	39	\$336	38	\$427	44	\$546	41	\$1,627	\$1,911
				GPTCHB						
Dental			\$2,876	4	\$67,991	67	\$293,604	267	\$364,471	\$5,760
Pharmacy	\$1,932,267	1289	\$4,980,898	2222	\$4,069,981	2023	\$4,338,083	2,245	\$15,321,228	\$6,418,179
Professional	\$3,389,858	3937	\$3,999,446	3985	\$3,761,789	4300	\$4,699,066	4,671	\$15,850,159	\$7,889,253

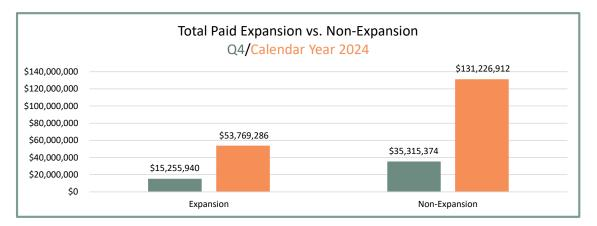
South Dakota Medicaid Indian Health Services and Tribal Medicaid Expenditures Calendar Year 2024

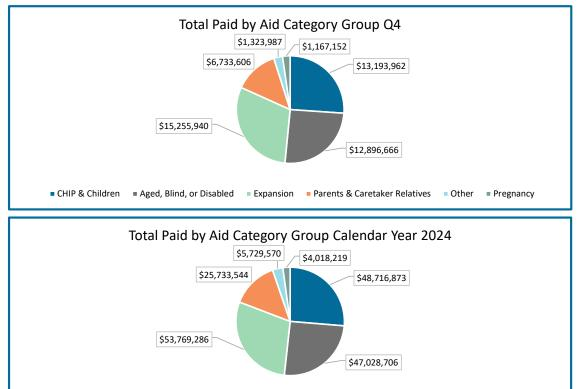
				Calendar Yea	r 2024					Total Paid
	Quarter One		Quarter Two		Quarter Three		Quarter Four		Total Paid	(2023)
Provider & Service	Total Paid	Recipients	Total Paid	Recipients	Total Paid	Recipients	Total Paid	Recipients	(All Quarters)	
				KYLE HEALTH C	ENTER					
Pharmacy	\$486,445	417	\$1,366,982	783	\$921,758	695	\$1,067,244	698	\$3,842,429	\$2,305,780
				LOWER BRULE SIO	UX TRIBE					
Professional	\$15,826	2	\$50,265	16			\$45,297	17	\$111,388	\$211,062
Transportation	\$33,050	87	\$74,737	132	\$49,798	106	\$62,763	119	\$220,348	\$68,856
				MCLAUGHLIN	I IHS					
Dental	\$24,195	33	\$56,299	67	\$31,221	39	\$31,636	42	\$143,351	\$489,032
Outpatient	\$91	3	\$61	2	\$152	4	\$30	1	\$335	\$410
Pharmacy	\$331,142	319	\$810,313	488	\$599,646	444	\$528,465	401	\$2,269,566	\$1,353,354
Professional	\$81,453	372	\$262,271	484	\$164,570	469	\$148,648	457	\$656,942	\$1,142,082
				MEDICINE WHEEL	VILLAGE					
Nursing Facility	\$1,774,073	30	\$1,516,303	30	\$1,628,581	30	\$1,323,040	21	\$6,241,997	\$4,889,185
				OGALAL SIOUX	TRIBE					
Professional	\$8,972	11	\$7,336	12	\$10,857	8	\$100,716	121	\$127,881	\$93,261
Transportation							\$231	11	\$231	\$C
				LOWER BRUL	E IHS					
Pharmacy	\$344,757	301	\$724,098	403	\$552,911	383	\$657,342	395	\$2,279,108	\$1,319,524
Professional	\$330,658	686	\$348,743	655	\$248,934	658	\$286,585	696	\$1,214,921	\$1,192,247
				PINE RIDGE	IHS					
Dental	\$476,349	601	\$399,686	497	\$627,975	808	\$381,949	484	\$1,885,959	\$1,313,212
Inpatient	\$1,428,485	109	\$1,652,640	103	\$1,788,623	87	\$1,619,284	100	\$6,489,032	\$4,728,324
Outpatient	\$1,891,647	1937	\$1,946,261	1900	\$2,074,230	2020	\$2,020,281	1997	\$7,932,419	\$4,695,395
Pharmacy	\$2,097,347	1752	\$5,279,686	2950	\$3,570,823	2625	\$4,006,641	2776	\$14,954,497	\$8,617,239
Transportation	\$9,855	61	\$39,640	166	(\$16,834)	181	\$3,706	18	\$36,368	\$0
Professional	\$2,640,928	6163	\$2,636,619	6207	\$3,211,505	6474	\$4,032,930	6734	\$12,521,983	\$10,276,169

South Dakota Medicaid Indian Health Services and Tribal Medicaid Expenditures Calendar Year 2024

				Calendar Year	2024					Total Paid
	Quarter One		Quarter Two		Quarter Three		Quarter Four		Total Paid	(2023)
Provider & Service	Total Paid	Recipients	Total Paid	Recipients	Total Paid	Recipients	Total Paid	Recipients	(All Quarters)	
			G	RANT ROBERTS AN	IBULANCE					
Transportation	\$33,961	73	\$20,956	46	\$27,413	\$54	\$26,724	\$59	\$109,053	\$0
			RC	SEBUD HEALTH CA	RE SYSTEM					
Nursing Facility	\$1,184,507	39	\$964,246	38	\$1,233,262	34	\$1,426,303	35	\$4,808,318	\$3,623,123
				ROSEBUD IH	IS					
Dental	\$188,881	241	\$147,929	174	\$136,332	163	\$149,081	189	\$622,223	\$474,413
Inpatient	\$755,463	36	\$918,872	38	\$1,122,595	61	\$1,124,601	48	\$3,921,531	\$1,461,729
Outpatient	\$1,185,984	1284	\$1,202,837	1245	\$903,598	982	\$1,011,903	1110	\$4,304,321	\$3,423,198
Pharmacy	\$1,516,091	1063	\$3,724,540	1839	\$2,951,437	1648	\$2,736,709	1577	\$10,928,777	\$5,714,098
Professional	\$1,160,330	2375	\$1,248,193	2410	\$1,416,103	2442	\$1,127,712	2419	\$4,952,339	\$5,470,732
				ROSEBUD SIOUX	TRIBE					
Professional					\$2,523	15	\$2,999	5	\$5,522	\$0
Transportation	\$29,696	190	\$55,814	279	\$82,066	400	\$83,147	379	\$250,723	\$176,736
				WAGNER IF	IS					
Dental	\$89,465	116	\$85,566	103	\$78,371	105	\$92,708	121	\$346,110	\$85,014
Pharmacy	\$496,105	389	\$1,190,134	599	\$903,064	536	\$1,029,673	626	\$3,618,976	\$1,765,551
Professional	\$744,803	911	\$743,115	928	\$885,916	1013	\$745,738	994	\$3,119,572	\$2,394,935
Transportation	\$10,455	42	\$21,269	66	\$18,166	73	\$3,924	27	\$53,815	\$20,506
WANBLEE IHS										
Dental	\$24,504	32	\$11,504	16			\$10,066	14	\$46,074	\$32,948
Professional	\$405,602	746	\$389,377	735	\$448,523	792	\$429,695	760	\$1,673,197	\$1,266,075
Pharmacy	\$281,831	233	\$806,760	400	\$451,849	296	\$487,527	330	\$2,027,967	\$1,102,433
			W	OODROW WILSON	KEEBLE IHS					
Dental	\$26,879	39	\$96,043	127	\$6,341	9			\$129,263	\$832,590
Pharmacy	\$483,991	333	\$1,196,175	523	\$972,818	497	\$920,282	498	\$3,573,266	\$1,922,692
Professional	\$385,627	743	\$339,627	736	\$478,712	800	\$869,683	934	\$2,073,649	\$1,921,520
TO-DATE PAYMENT TOTALS BY TYPE										Total Paid 2023 \$109,342,990
Inpatient \$12,885,126.00	Outpatient \$16,295,115.02	Professional \$52,959,214.12		Pharmacy \$75,573,396.63		Transportation \$749,606.53	Dental \$4,979,227.96	Nursing Facility \$20,140,051.21		Total Paid 2024 \$184,996,198







CHIP & Children Aged, Blind, or Disabled Expansion Parents & Caretaker Relatives Other Pregnancy