South Dakota Medicaid Report SFY23

South Dakota Department of Social Services (DSS)

Medicaid Overview Report:
Providing Cost-Effective Health Care to South Dakota's
Medicaid Recipients

November 2023



South Dakota's Medicaid program plays a vital role in the health care of many individuals. The program is much more than a vehicle for financing acute care in hospitals or care provided by physicians, dentists, optometrists and other medical providers.

- First and foremost, Medicaid or CHIP (Children's Health Insurance Program) covers South Dakota's children 63% of those covered by Medicaid or CHIP are children. In fact, around 40% of South Dakota's children will rely on Medicaid or CHIP during the first year of life.
- Around 55% of our parents and grandparents in nursing homes are dependent upon Medicaid to
 pay for their care. Over 20% need Medicaid in order to live in an assisted living facility. and many
 of our parents and grandparents rely on Medicaid to pay for much needed services so they can
 remain living in their own homes and communities in their later years of life.
- Over 4,000 South Dakota citizens with developmental disabilities are living in our communities through the support of Community Support Providers, relying on Medicaid to pay for their services.
- Approximately 11,000 South Dakotans with mental health and/or substance abuse challenges
 receive services in their community through community mental health centers or substance
 abuse treatment providers paid for by Medicaid.
- Children who have been abused and neglected are provided the services they need through Medicaid payments to providers, including psychiatric residential treatment programs.
- Medicare premiums are paid for low-income South Dakota seniors through the Medicaid program.
- Citizens with developmental disabilities served at the Developmental Center at Redfield are covered by Medicaid.
- Pregnant women who have low-incomes receive pregnancy-related services paid for by the Medicaid program to help ensure healthier birth outcomes. Effective July 1, 2023, the limited coverage pregnancy group was transitioned from a limited benefits group to full coverage benefits group.

These South Dakotans are our children, parents, grandparents, neighbors and friends.

South Dakota will continue its efforts to respond to the health care needs of its citizens in a costeffective manner, provide access and quality of care, and seek to improve health outcomes through innovative initiatives.

Table of Contents

Introduction	4
Section 1: Program Overview	5
Section 2: Medicaid Programs and Operations	17
Section 3: Program Integrity	21
Annuality A: Parcent of County Panulation Enrolled in Medical Services	:

Introduction

This report provides a summary of the Medicaid Program in South Dakota. It is designed to provide a high-level overview of the program, provide basic information on program operations, and highlight key program initiatives.

The report is broken into three sections.

Section 1 provides basic information on the Medicaid Program, including data and information on eligibility, coverage, and program expenditures.

Section 2 provides data relating to the operation and maintenance of program operations, including claims processing, utilization review activities, and the other important functions necessary to appropriately administer the program.

Section 3 highlights DSS's efforts to be good stewards of our tax dollars and to protect the Medicaid Program from fraud, abuse and waste.

Section 1: Program Overview

Organization

The Department of Social Services (DSS) is the designated State Medicaid Agency for South Dakota. The Division of Medical Services within the Department administers assistance to those who qualify for Medicaid or the Children's Health Insurance Program (CHIP). Other agencies also administer programs funded by Medicaid in South Dakota including the Departments of Human Services, Corrections, Education, Health, Military and Veterans Affairs.

What is Medicaid?

Medicaid is the nation's publicly financed health and long-term care coverage program for low-income people. Enacted in 1965 under Title XIX of the Social Security Act, Medicaid is an entitlement program. As an entitlement program, all enrolled individuals must receive services. An entitlement program differs from a block grant, which involves a cap in funding and can result in waiting lists. Over time, Congress has gradually expanded Medicaid eligibility criteria to reach more Americans living below or near poverty. In SFY23, Medicaid covered children and adults with low income, including parents and children in both working and nonworking families, individuals with diverse physical and mental conditions and disabilities, and seniors. Medicaid expansion was implemented on July 1st 2023 in accordance with Constitutional Amendment D. This report is limited to SFY23 (July 1st 2022 to June 30th 2023), which did not include the expansion enrollment group.

Medicaid provides health coverage for millions of low-income children and families who lack access to the private health insurance system that covers most Americans. The program also provides coverage for millions of people with chronic illnesses or disabilities who are excluded from private insurance or for whom such insurance, which is designed for a generally healthy population, is inadequate or cost prohibitive.

What is CHIP? The South Dakota Children's Health Insurance Program, more commonly referred to as CHIP, provides quality health care (including regular check-ups, Well-Child Care exams, dental and vision care) for children and youth. To be enrolled for CHIP, children must be under the age of 19 and reside in South Dakota. Children who are uninsured may be enrolled for CHIP based on income and eligibility guidelines. Generally speaking, CHIP provides health care for children whose family income is too high to qualify for Medicaid.

What Services are Covered?

States establish and administer their own Medicaid programs and determine the type, amount, duration, and scope of services based on the general federal guidelines. States are required to cover certain "mandatory services," and can choose to provide other "optional services" through the Medicaid program. Mandatory Medicaid services, and optional services covered by South Dakota, are listed below. While federally defined as optional, these services are integral to providing healthcare and include preventive care that helps people avoid more intensive, higher-cost services. All optional services, when medically necessary, are mandatory for children under age 21.

Medicaid Mandatory Services (examples)	South Dakota Optional Services (examples)
 Inpatient hospital services Outpatient hospital services Early and Periodic Screening, Diagnostic, and Treatment (EPSDT) services Nursing facility services Home health services Physician services Rural health clinic services Federally qualified health center services Laboratory and X-ray services Nurse Midwife services Certified Pediatric and Family Nurse Practitioner services Transportation to medical care Tobacco cessation counseling for pregnant women All Medically Necessary care for enrolled under age 21 	 Physician assistants Psychologists and independent mental health practitioners Intermediate Care Facilities for Individuals with Intellectual Disabilities (ICF/IID) Podiatry Prescription Drugs Optometry Chiropractic services Durable medical equipment Dental services Physical, occupational, speech therapy, audiology Prosthetic devices and eyeglasses Hospice care, nursing services Personal care services and home health aides Preventive and Rehabilitative Services Health Homes

What is Medically Necessary?

All benefits must be "medically necessary" in order to be covered by the program. To be "medically necessary" in South Dakota, the covered service must meet the following conditions:

- It is consistent with the recipient's symptoms, diagnosis, condition, or injury;
- It is recognized as the prevailing standard and is consistent with generally accepted professional medical standards of the provider's peer group;
- It is provided in response to a life-threatening condition; to treat pain, injury, illness, or
 infection; to treat a condition that could result in physical or mental disability; or to achieve a
 level of physical or mental function consistent with prevailing community standards for
 diagnosis or condition;
- It is not furnished primarily for the convenience of the recipient or the provider; and
- There is no other equally effective course of treatment available or suitable for the recipient requesting the service which is more conservative or substantially less costly.

¹ *Medicaid Benefits*, http://www.medicaid.gov/Medicaid-CHIP-Program-Information/By-Topics/Benefits/Medicaid-Benefits.html.

What is EPSDT? EPSDT stands for Early and Periodic Screening, Diagnosis & Treatment. Federal Law requires the State to provide screening, diagnosis and all "medically necessary" treatment services, including mental health services, to all Medicaid recipients under 21.

Seniors & Medicare and Medicaid Enrollees

In South Dakota, Medicaid provides health coverage to more than 7,000 low-income seniors, nearly all of whom are also enrolled in Medicare. Medicaid also provides coverage to around 20,000 people with disabilities, of whom about half are enrolled in Medicare. On average each month, over 12,000 people are "dually enrolled" and enrolled in both Medicaid and Medicare, which is about 9% of all Medicaid enrollees in South Dakota. For these "dual enrolled" individuals, Medicaid assists with Medicare premiums and cost-sharing obligations and covers key services, such as long-term care, that Medicare limits or excludes. Medicaid is South Dakota's largest source of coverage for long-term care, covering 55% of all nursing home residents.

Who is Covered?

Medicaid is one of the largest healthcare insurers in South Dakota with 163,238 individuals participating in the program during State Fiscal Year 2023. The average monthly enrollment in State Fiscal Year 2023 was 145,350.

South Dakota's Medicaid Program covers primarily children of low-income families and plays a very important role in the health care of this age cohort. More than 63% of individuals covered by Medicaid or CHIP are children, 40% of the children born in South Dakota will be on Medicaid or CHIP during the first year of their life.

The Affordable Care Act included changes to standardize eligibility determination nationally. January 1, 2014, all states, including South Dakota, began using gross vs net income as the basis for determining Medicaid eligibility. These changes also impacted the Federal Poverty Levels used to determine eligibility. The Affordable Care Act has also included changes to the way people can apply for Medicaid and find other insurance if not enrolled for Medicaid. Applicants must be able to apply directly to the State Medicaid agency or to the Federally Facilitated Marketplace or a State established exchange. South Dakota is using the Federally Facilitated Marketplace. The ACA also requires that states, as a condition of Medicaid funding, maintain Medicaid income eligibility standards as of March 2010 to calculate eligibility.

In order to receive federal funding, states must cover certain "mandatory" groups. The mandatory groups are pregnant women with income below 138 percent of the Federal Poverty Level (FPL), children under age 6 with family income below 182 percent of the FPL; children age 6 to 18 below 116 percent of the FPL; parents below cash-assistance eligibility levels; and elderly and persons with disabilities who receive Supplemental Security Income (SSI). South Dakota Eligibility Categories, and their relationship to the FPL, are outlined in Table 1. In SFY23 South Dakota, childless non-disabled adults were not currently enrolled for Medicaid regardless of their income.

Table 1. Sample of 2023 Federal Poverty Level Guidelines

Family	Annual Income			
Size	100% FPL	138% FPL	182% FPL	209% FPL
1	14,580	20,121	26,536	30,473
2	19,720	27,214	35,891	41,215
3	24,860	34,307	45,246	51,958
4	30,000	41,400	54,600	62,700

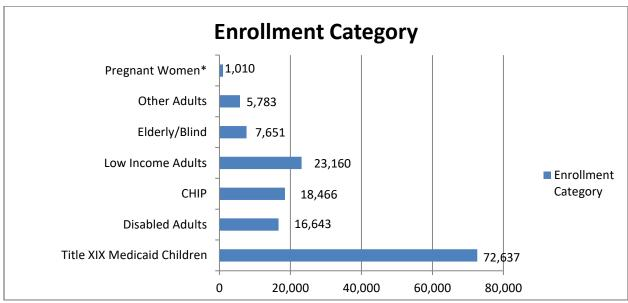
Table 2. South Dakota Enrollment by Percent of Federal Poverty Level

Enrollment Group	% FPL
Pregnant Women	138%*
Children Under Age 6	182%*
Children Age 6 – 19	116%*
Parent/Caregiver/Relatives of Low-Income Children	41%
Aged, Blind and Disabled (Single)	75%
Aged, Blind and Disabled (Couple)	83%
CHIP (Children's Health Insurance Program)	209%*

^{*}These figures include the 5% mandatory disregard for MAGI groups

For the Medicaid Program as a whole, two-thirds of enrollees are children and one-third of enrollees are adults. The latter category is comprised of pregnant women (pregnancy-related services only), individuals who are elderly or disabled, and parents in very low income families (e.g., a family of three has an annual income of \$10,104 which is 41% of the federal poverty level). The number of individuals participating in the program, by eligibility category, is outlined in Graph 1.

Graph 1. Medicaid Participation by Enrolled Category, SFY 2023

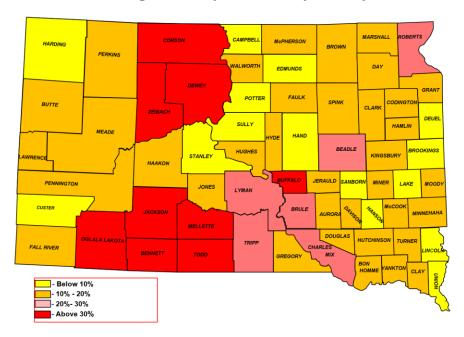


^{*}Pregnancy Related Services Only

Medicaid enrollment varies considerably by county. For the entire state of South Dakota, 15.98% of the population was enrolled for Medicaid in SFY 2023 (see Map 1 – refer to Appendix A for complete details).

Map 1. Percent of County Population Enrolled in Medical Services 2023

Average Monthly Enrolled by County



^{**}Average monthly Enrolled - DSS

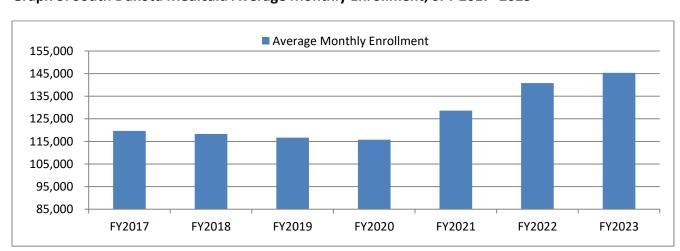
^{**}County Population FY 2022 Estimates - Census Bureau

Enrollment in the South Dakota's Medicaid program has also generally experienced less annual growth than the United States as a whole (see Graph 2).

■ South Dakota ■ United States 15.00% 13.00% 11.00% 9.00% 7.00% 5.00% 3.00% 1.00% -1.00% -3.00% 2015 2016 2017 2018 2019 2020 2021 2022 Source: Kaiser Family Foundation on Medicaid Enrollment and Spending. October 2022 Issue Brief

Graph 2. Annual Change in Medicaid Enrollment in 50 States and DC, 2015-2022

Medicaid is naturally counter cyclical, when the economy weakens, revenues decline, and the number of Medicaid enrollment increases. National experts indicate that every 1% increase in unemployment results in an increase of 1 million Medicaid and CHIP Enrollment nationwide.



Graph 3. South Dakota Medicaid Average Monthly Enrollment, SFY 2017–2023

Public Health Emergency (PHE) related maintenance of effort (MOE) requirements started Jan. 2020 under the Families First Coronavirus Response Act (FFCRA) and PHE ended May 2023.

How Much Does the Program Cost?

In SFY 2023, South Dakota's Medicaid expenditures were \$1.27 billion. Rates of growth in recent years have been fairly level. (See Graph 3-A).

■ State ■ Federal (in Millions) \$1,600.00 \$1,337.12 \$1,400.00 \$1,275.04 \$1,200.00 \$1,062.66 \$992.65 \$967.18 \$1,000.00 \$955.27 \$872.64 \$800.00 \$726.18 \$594.74 \$649.12 \$600.00 \$400.00 \$200.00 \$402.40 \$381.85 \$372.44 \$343.53 \$336.48 \$-SFY 2019 SFY 2020 SFY 2021 SFY 2022 SFY 2023

Graph 3-A. South Dakota Medicaid Expenditures, SFY 2019-2023

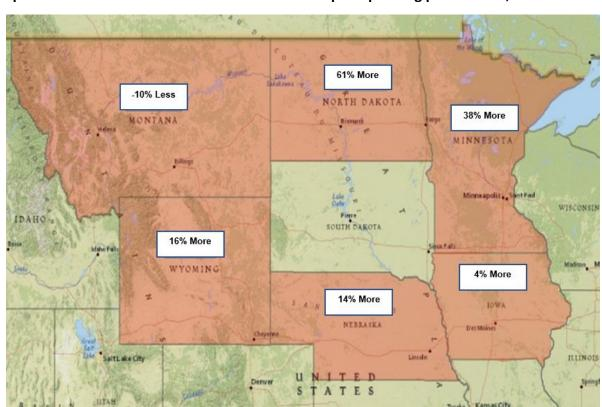
The providers with the largest percentage of total Medicaid expenditures in South Dakota were hospitals, nursing homes/assisted living providers and Department of Human Services/Developmental Disability community support providers. A list of providers and their respective expenses include the following:

Table 3-B. Majority of Expenses by Provider Type, SFY 2023

Provider	SFY 2023 Expense (Millions)	% of Total
Hospitals	\$264.81	23.0%
Nursing Homes/Assisted Living Providers/Hospice	\$192.75	16.7%
DHS Community Support Providers (DD, ADLS Waivers, & Community ICF)	\$197.58	17.2%
Physicians, Independent Practitioners and Clinics	\$128.31	11.1%
Indian Health Services	\$128.57	11.2%
Pharmacies	\$52.32	4.5%
South Dakota Developmental Center and Human Services Center	\$30.25	2.6%
Substance Use Disorder and Mental Health Community Support Providers	\$26.87	2.3%
Psychiatric Residential Youth Care Providers	\$35.87	3.1%
Dentists	\$30.00	2.6%
Durable Medical Equipment Providers	\$14.34	1.2%
In-Home Service Providers for the Elderly and Skilled Home Health	\$35.97	3.1%
Emergency Transportation	\$13.95	1.2%
Total for Majority of Expenses	\$1,151.59	

Although children make up the majority of Medicaid enrollees, most Medicaid spending is attributable to the elderly and people with disabilities. In South Dakota, similar to the rest of the United States, the elderly and disabled represent 19% of the Medicaid population but account for roughly 58% of Medicaid spending. In addition, analysis of South Dakota Medicaid inpatient hospital statistics revealed that 4% of South Dakota Medicaid inpatient hospital recipients are responsible for 60% of inpatient hospital payments. This is consistent with findings that nationwide, the top 5 percent of the population accounted for nearly 50 percent of health care expenditures.²

The state spends less for each Medicaid enrollee (per capita) than most surrounding states. This may be due to factors such as differences in reimbursement, populations covered, and other factors. Wyoming pays 16% more per Medicaid enrollee; Nebraska pays 14% more; Montana pays -10% less; North Dakota pays 61% more; lowa pays 4% more; and Minnesota pays 38% more.³ The % compared to other states is just the health care costs which does not include other agencies DHS, DOC, etc.



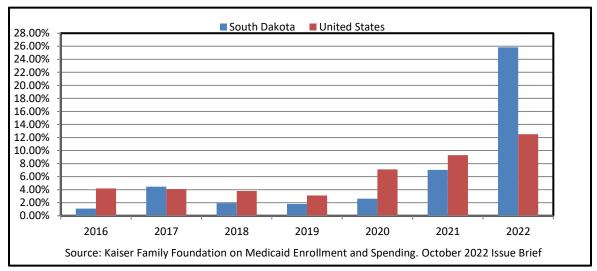
Map 2. South Dakota's Variance in Medicaid Per Capita Spending per Enrollee, FY2019

² Emily M Mitchell, PhD Statistical Brief #497: Concentration of Health Expenditures in the U.S. Civilian Noninstitutionalized Population, 2014 (November 2016)

https://meps.ahrq.gov/data_files/publications/st497/stat497.pdf

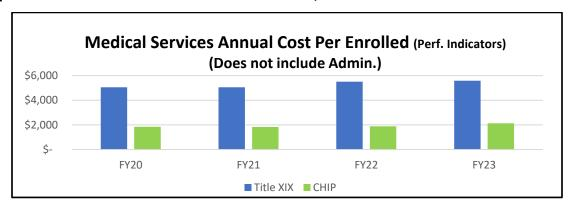
³ Medicaid.gov, https://www.medicaid.gov/state-overviews/scorecard/how-much-states-spend-per-medicaid-enrollee/index.html

Graph 4. Annual % Change in Total Medicaid Spending in 50 States and DC, 2016-2022

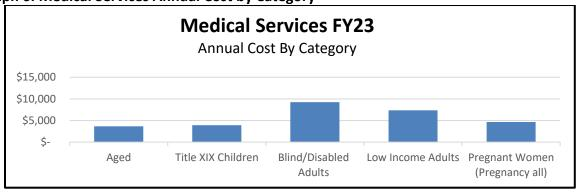


SFY2020 - SFY2022 were impacted by the Public Health Emergency (PHE). PHE related maintenance of effort (MOE) requirements started Jan. 2020 under the Families First Coronavirus Response Act (FFCRA) and PHE ended May 2023.

Graph 5. Medical Services Annual Cost Per Enrolled, FY2020-FY2023



Graph 6. Medical Services Annual Cost by Category



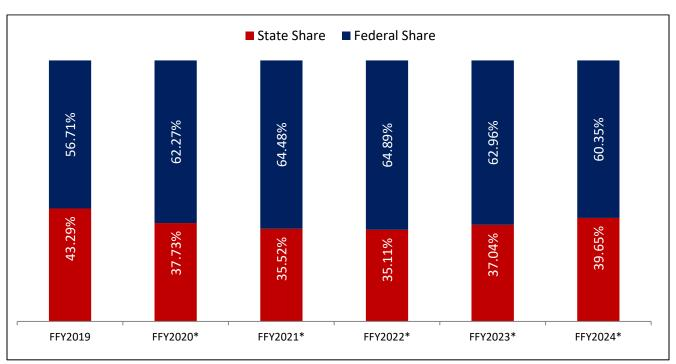
What is the Role of Federal Funding in South Dakota's Medicaid Program?

The federal government's share of a state's expenditures for most Medicaid services is called the federal medical assistance percentage (FMAP). The remainder is referred to as the nonfederal share, or state share. Determined annually using the previous three years personal income data for each state, the FMAP is designed so that the federal government pays a larger portion of Medicaid costs in states with lower per capita incomes relative to the national average (and vice versa for states with higher per capita incomes). FMAP rates differ by state and range from the minimum 50% federal share in states with higher per capita income like Massachusetts and up to 77.27% in states with lower per capita income like Mississippi. (FFIS Issue Brief 22-15)

In FFY 2023, the FMAP for South Dakota was 56.74%. For FFY 2024 the FMAP will decrease by 1.76% to 54.98%. This does not include an adjustment for the 6.2% for COVID-19. It is estimated that a one percentage point change can reduce or increase South Dakota's funding responsibility by about \$11 million.

Services funded through the Children's Health Insurance Program (CHIP) receive an enhanced FMAP rate subject to the availability of funds from a state's federal CHIP allotment. The enhanced FMAP is the increased federal share that results from reducing each state's Medicaid share of 30%. In FFY16-FFY19 the ACA further increased states' FMAP by 23 percentage points. In FFY20, there was a phase down of the 23%. South Dakota's enhanced CHIP match rate for FFY 2024 is 68.75% federal. This does not include an adjustment for the COVID-19 6.2% change)

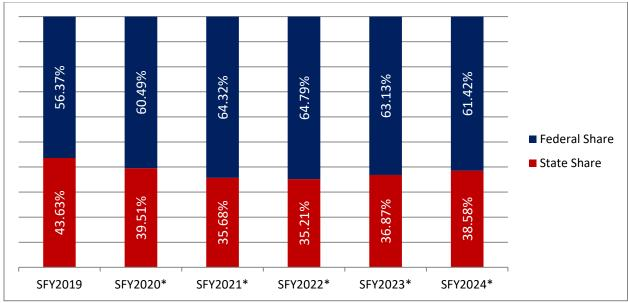
Graph 7. South Dakota Federal Medical Assistance Percentage (FMAP), FFY 2019 to FFY 2024



^{*}Notes: FFY2020, FFY2021, FFY2022, FFY2023, and FFY2024 state general fund matches were impacted by enhanced federal funding through the Families First Coronavirus Response Act. FFY24 includes an adjustment of 1.5% for quarter 1 based on the federal emergency ending April 2023 and the FMAP phaseout. FFY24 also includes an adjustment of 5.0% for the 8 quarters tied to Medicaid Expansion.

For budgeting purposes, a "blended" FMAP rate is calculated using the FMAP rate in effect for each quarter. This includes a blend of 1 quarter from one federal fiscal year and 3 quarters from another federal fiscal year (see Graph 8).

Graph 8. South Dakota Blended Federal Medical Assistance Percentage (FMAP), SFY2019 to SFY2024



^{*}Notes: SFY2020, SFY2021, SFY2022, SFY2023, SFY2024, state general fund matches were impacted by enhanced federal funding through the Families First Coronavirus Response Act. SFY24 includes an adjustment of 1.0% based on the federal emergency ending April 2023 and the FMAP phaseout. SFY24 also includes an adjustment of 5.0% for the 8 quarters tied to Medicaid Expansion.

What is the Relationship of Medicaid to the Indian Health Services?

While Indian Health Services (IHS) is responsible for providing health care to American Indians, South Dakota Medicaid serves as the safety net for this population and for enrolled individuals will cover and reimburse services accessed through the IHS system or other providers. This has significant financial implications, as Medicaid (unlike the federal IHS) is jointly funded by the State and federal government. American Indians comprise about 10% of the state's population. During SFY23, an average of 52,626 American Indians were on Medicaid every month, which represents 36.2% of all the individuals enrolled for Medicaid. This percentage has remained fairly consistent over the course of the last 10 years. During SFY23 total expenditures for typical healthcare services provided to American Indians, including services at the Indian Health Services, totaled \$339 million (Medical Services). This does not include Medicare Part A, B, and D, some home and community-based services, behavioral health services, and Health Home per member per month. Approximately \$128 million of the \$339 million was 100% federally funded.

In February of 2016 the federal government changed national Medicaid funding policy to cover more services for people enrolled for care through both IHS and Medicaid with 100% federal funds if care is coordinated and certain other conditions are met. A stakeholder group was formed to leverage this

change in policy to maximize federal funding for Medicaid. State funds totaling \$11.2 million (all state agencies) were saved in SFY23 due to care coordination activities that qualified for 100% federal funding under the new federal policy. These savings were used to strengthen Medicaid for people who are already enrollment, to support increased provider reimbursement rates, and to share savings back with the providers that helped to generate the savings.

What is the Responsibility of Medicaid Recipients to Share in the Cost of Services?

States have the option to charge premiums and to establish out of pocket spending (cost sharing) requirements for Medicaid enrollees. Out of pocket costs may include copayments, coinsurance, deductibles, and other similar charges. Copayments are administered by netting the recipient's copayment responsibility of the total amount paid to the provider; the provider is responsible for collecting the copayment from the recipient. Certain vulnerable groups, such as children and pregnant women, are exempt from most out of pocket costs, and copayments and coinsurance cannot be charged for certain services. In addition, American Indians receiving services through IHS or upon IHS referral are exempt from copayments. Copayments are also waived for American Indians who have ever received care or are enrolled to receive care from IHS, Urban Indian Health or another Tribal facility.

As a result of South Dakota's limited eligibility policy, and the broad exemptions included in federal law, the state has a very low number of Medicaid enrollees to whom copayments are applicable.

Within these parameters, South Dakota Medicaid has cost sharing requirements for Medicaid recipients to promote the efficient use of services. Examples of South Dakota Medicaid copayment amounts include the following:

Non-generic prescription drugs: \$3.30

Generic prescription drugs: \$1.00

• Durable Medical Equipment: 5%

• Non-emergency dental services: \$3 co-pay, \$1,000 annual limit for adults

Inpatient Hospital: \$50 per admission

 Non-emergency outpatient hospital services, which includes emergency room use for nonemergent care: 5% of billed charges, maximum of \$50

Section 2: Medicaid Programs and Operations

This section of the report will provide general information relating to South Dakota's Managed Care Program known as the Primary Care Provider program, the Health Home program, as well as information about South Dakota's management of the Pharmacy program and other key operational activities.

Primary Care Provider Program and Health Home Program Overviews

Referral/Authorization is Required:

Physician/Clinic

Psychiatry/Psychology

NPs, PAs

Residential Treatment

Nurse Midwives

Durable Medical Equipment

Ophthalmology (not refractive)

Therapy (Physical/Speech)

Community Mental Health Center

Inpatient/Outpatient Hospital Services

Pregnancy Related Services

Ambulatory Surgical Center

Lab/X-Ray Services (at another facility)

Referral/Authorization is NOT Required:

Pharmacy

True Emergency Services

Family Planning

Dental Services

Optometric (Routine eye care)

Podiatry

Ambulance/Transportation

Anesthesiology

Chiropractic

Independent Radiology/Pathology

Immunizations

Chemical Dependency Treatment

*Independent Lab/X-Rays (when sending samples or specimens to any outside facility for analysis

only)

Medicaid will only pay for medically necessary covered services authorized by the primary care provider. Managed care and Health Home services provided which are not authorized are the recipient's responsibility to pay.

Primary Care Provider Program

The Primary Care Provider program is South Dakota's primary care case management program, which consists of Primary Care Providers who render primary care and are responsible for managing the enrollees' health care in preauthorizing, locating, coordinating, and referring visits to other Medicaid providers. Approximately 80% of South Dakota Medicaid consumers, including children, low-income families, pregnant women, and disabled recipients are required to enroll in the program and choose one primary care provider (PCP) to be their health care case manager.

Pursuant to this program, participating primary care physicians (PCPs) are responsible for directing all Managed Care designated services, providing referrals for specified non-emergent specialty and hospital services, and for guaranteeing 24 hours a day, 7 days a week access to medical care. The PCPs are reimbursed under the usual fee-for-service system. In addition, PCPs receive a monthly case management fee of \$3.00 per member per month. This program is designed to improve access, availability, and continuation of care while reducing inappropriate utilization, over-utilization, and duplication of Medical Assistance Program covered services while operating a cost-effective program.

Health Home Program

To improve patient outcomes and experiences, the Department implemented the Health Home program in July 2013. It delivers customized and enhanced health care services to meet the specific needs of Medicaid recipients with chronic medical or behavioral health conditions.

More specifically, the initiative provides six core services:

- Comprehensive Care Management
- Care Coordination
- Health Promotion
- Comprehensive Transitional Care
- Patient and Family Support
- Referral to community and support services

By utilizing these core services, the Health Home initiative aims to reduce inpatient hospitalization and emergency room visits, increase the integration between physical and behavioral health services, and enhance transitional care between institutions and the community.

In SFY23 around 7,000 recipients received services in Health Homes. Recipients are placed in one of four tiers based on the severity of illness and risk of future costs.

Health Home services are available through 131 primary care clinics including 11 Indian Health Service facilities, 1 Tribal Health Clinic, and 30 Federally Qualified Health Care Centers. There are also 9 Community Mental Health Centers that are also participating. In total, there are 785 Health Home providers serving 140 locations.

Caring for People in the Most Cost-Effective Manner

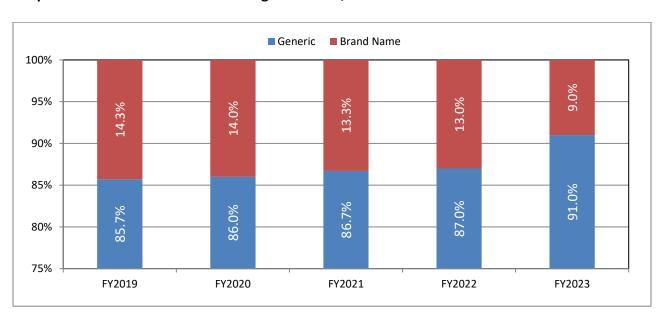
About 7,000 Medicaid recipients with high-cost chronic conditions and risk factors participate in the Health Home program. The goal of the program is to improve health outcomes and avoid high-cost care and includes incentive-based payments to high performing providers. Most recent results show the program is approaching the target for participants with a person-centered care plan.

The program led to estimates of \$8.01 million in cost avoidance in CY 2022 after payment of the PMPM (\$4.8 million) and Quality Incentive Payments (\$0.5 million). Without Health Homes, DSS would have expended approximately \$8.01 million more. Saving in CY2022 were generated in the areas of emergency department, inpatient stays, physician, and other services.

To learn more about the health home program, you can go to our website at: http://dss.sd.gov/healthhome/dashboard.aspx.

Pharmacy Management Program

South Dakota also aggressively manages the pharmacy benefit. This management approach includes a strong clinical prior authorization process, as well as the utilization of a Pharmacy and Therapeutics (P&T) Committee and Drug Utilization and Review (DUR) Committee comprised of pharmacists and physicians. Members of both the P&T and DUR Committees have served for many years and have significant knowledge of the South Dakota marketplace. As a result of these activities, South Dakota's generic utilization is approximately 91% compared to the national average of nearly 90%. High utilization of generic drugs, which are typically much less expensive than brand drugs, is generally considered evidence of successful pharmacy management programs. South Dakota continues to aggressively pursue generic drug utilization and continues to see a steady increase in generic drug use.



Graph 9: Generic vs. Brand Name Drug Utilization, FY2019 - FY2023

Utilization Review Program

Medicaid services are subject to utilization review by clinical professionals within South Dakota's Medicaid Program. The purpose of the utilization review program is to safeguard against unnecessary and inappropriate medical care rendered to Medicaid recipients. Medical services and/or records are reviewed for medical necessity, quality of care, appropriateness of place of service and length of stay (inpatient hospital). In addition, utilization data is used to identify the need for provider educational efforts, policy clarifications, or possible program integrity review efforts.

Program Operations

Provider Enrollment

Providers must meet federal and state requirements to enroll as Medicaid providers and must maintain their information to remain enrolled. South Dakota Medicaid enrolls providers based on National Provider Identifiers (NPIs). At the end of SFY23 there were 18,246 unique NPIs enrolled, with the majority of these NPIs belonging to individual practitioners. Approximately 3,000 unique billing NPIs were on claims paid during FY23.

Claims Processing

South Dakota operates its own claims processing and management information system for medical claims. The system also processes payments in a timely fashion. On average, claims are paid within three days.

In FY 2023, South Dakota's system:

- Processed more than 7.0 million claims
- Answered more than 50,000 calls from providers

Medicaid On-Line Portal

The Medicaid On-Line Portal allows providers to look up information online 24 hours a day, seven days a week. Providers can use the on-line portal to check whether a patient is enrolled for Medicaid, view the status of a claim, or even submit claims electronically.

In FY 2023, there were:

- Over 900,000 eligibility inquiries to the portal
- 5,731 active users on the portal

Rate Setting

The Department of Social Services is also responsible for setting payment rates for a large number of Medicaid providers, including hospitals, outpatient facilities, federally qualified health clinics, and behavioral health providers, among many others.

South Dakota has adopted a DRG (Diagnostic Related Group) payment methodology for the majority of inpatient-hospital expenditures. Under the DRG system, hospitals are reimbursed based on the principal diagnosis or condition requiring the hospital admission. The DRG system is designed to classify patients into groups that are clinically coherent with respect to the amount of resources required to treat a patient with a specific diagnosis. Applicable additional payments are added for capital, medical education, and outliers. For outpatient services, larger outpatient hospitals bill Medicaid using the Ambulatory Payment Classification methodology. Smaller Critical Access Hospitals are reimbursed on a percentage of billed charges.

Other provider types are reimbursed using standardized fee schedules (e.g. physicians) or are reimbursed based on cost reports submitted by providers (e.g. nursing facilities).

^{*} Fee Schedules are available online at: https://dss.sd.gov/medicaid/providers/feeschedules/dss/

Section 3: Program Integrity

Third Party Liability

As a condition of receiving Medicaid benefits, recipients agree to allow Medicaid to seek payment from available third-party health care resources on their behalf. All other third-party resources must be used before Medicaid dollars are spent. These resources, such as health and casualty insurance and Medicare, are important means of keeping Medicaid costs as low as possible. During SFY23 Medicaid recovered \$9.5 million in third party liability.

South Dakota is one of a handful of states that obtained an exemption from the Medicaid Recovery Audit (RAC) review process due to the low prevalence of provider fraud.

Fraud and Abuse

South Dakota utilizes a number of approaches to maintain program integrity and prevent fraud and abuse that includes both internal and external approaches, as described below.

Internal approaches:

- **Program Integrity Unit:** This federally mandated review process conducts post-payment provider reviews.
- **Quality Improvement Organization:** This program reviews inpatient hospital claims to ensure quality of services and correct coding.
- Office of Recoveries and Fraud Investigations: This division conducts investigations of recipient fraud and recovers payments from third party liability sources.
- **Drug Utilization Review:** In partnership with South Dakota State University, this program conducts a retrospective review of recipients' drug claims and provides education to physicians.

External approaches:

- *Medicaid Integrity Contractors:* This program involves federal contractors conducting independent audits of providers.
- *Medicaid Fraud Control Unit:* Located in The South Dakota Attorney General's Office, in SFY 2023 this unit recovered \$352,399 in restitution for the Medicaid Program.

Appendix A: Percent of County Population Enrolled in Medical Services 2023

County	Average Monthly Enrollment	Estimated 2022 Census	Percent of Population
Aurora	361	2,755	13.1%
Beadle	4,639	19,376	23.9%
Bennett	1,508	3,336	45.2%
Bon Homme	775	7,062	11.0%
Brookings	3,013	35,484	8.5%
Brown	5,252	37,972	13.8%
Brule	1,092	5,321	20.5%
Buffalo	1,034	1,861	55.6%
Butte	2,086	10,774	19.4%
Campbell	119	1,349	8.8%
Charles Mix	2,434	9,213	26.4%
Clark	527	3,912	13.5%
Clay	1,865	15,280	12.2%
Codington	4,036	28,721	14.1%
Corson	1,956	3,826	51.1%
Custer	784	9,006	8.7%
Davison	3,327	19,973	16.7%
Day	826	5,479	15.1%
Deuel	419	4,352	9.6%
Dewey	2,719	5,140	52.9%
Douglas	306	2,776	11.0%
Edmunds	343	4,065	8.4%
Fall River	1,129	7,370	15.3%
Faulk	234	2,126	11.0%
Grant	835	7,463	11.2%
Gregory	706	3,962	17.8%
Haakon	209	1,826	11.4%
Hamlin	943	6,352	14.8%
Hand	245	3,140	7.8%
Hanson	286	3,461	8.3%
Harding	107	1,330	8.0%
Hughes	2,809	17,692	15.9%

Hutchinson	810	7,368	11.0%
Hyde	163	1,184	13.8%
Jackson	1,073	2,821	38.0%
Jerauld	207	1,650	12.5%
Jones	129	884	14.6%
Kingsbury	631	5,294	11.9%
Lake	1,066	10,972	9.7%
Lawrence	2,954	27,214	10.9%
Lincoln	4,036	70,987	5.7%
Lyman	1,047	3,692	28.4%
Marshall	444	4,374	10.2%
McCook	665	5,778	11.5%
McPherson	262	2,395	10.9%
Meade	3,072	30,698	10.0%
Mellette	816	1,892	43.1%
Miner	257	2,304	11.2%
Minnehaha	30,655	203,971	15.0%
Moody	856	6,349	13.5%
Oglala Lakota	8,088	13,519	59.8%
Pennington	18,703	114,461	16.3%
Perkins	333	2,804	11.9%
Potter	190	2,438	7.8%
Roberts	2,906	10,163	28.6%
Sanborn	238	2,415	9.9%
Spink	830	6,235	13.3%
Stanley	261	2,999	8.7%
Sully	84	1,471	5.7%
Todd	6,047	9,220	65.6%
Tripp	1,213	5,565	21.8%
Turner	1,048	8,856	11.8%
Union	1,353	17,063	7.9%
Walworth	952	5,265	18.1%
Yankton	3,298	23,373	14.1%
Ziebach	1,303	2,395	54.4%
County Not Available	2,441		